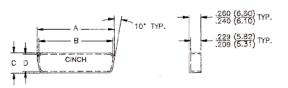
# D-subminiature Accessories



## **Dust Caps**

- For use with all Cinch D-subminiature connectors.
- Used to protect connector contacts when connector is not mated.
- Made of polyethylene (black).



## **Ordering Information**

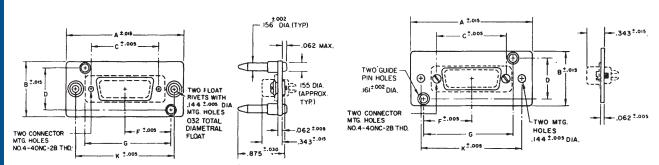
Fits Shell	Fits Standard		_		А		в		с		D
Size	Density	Catalog No.	Description	in	mm	in	mm	in	mm	in	mm
E	9	DE-59-20	Socket	.694	17.63	.627	15.93	.362	9.19	.295	7.49
E	9	DE-60-20	Plug	.749	19.02	.682	17.32	.412	10.46	.345	8.76
A	15	DA-59-20	Socket	1.022	25.95	.955	24.25	.362	9.19	.295	7.49
A	15	DA-60-20	Plug	1.077	27.36	1.010	25.65	.412	10.46	.345	8.76
В	25	DB-59-20	Socket	1.562	39.67	1.495	37.97	.362	9.19	.295	7.49
В	25	DB-60-20	Plug	1.635	41.52	1.568	39.83	.430	10.92	.363	9.22
С	37	DC-59-20	Socket	2.210	56.13	2.143	54.43	.362	9.19	.295	7.49
С	37	DC-60-20	Plug	2.283	57.99	2.216	56.29	.430	10.92	.363	9.22
D	50	DD-59-20	Socket	2.116	53.75	2.049	52.04	.474	12.04	.407	10.34
D	50	DD-60-20	Plug	2.179	55.35	2.112	53.64	.536	13.61	.469	11.91

## **Guide Pin Plates**

- Aligns connectors before actual mating. Generally used in blind mate applications.
- Male or female guide plates will accommodate Cinch male or female connectors.
- Plate: Cold-rolled steel with cadmium plating and yellow chromate finish.
- Guide pin (male): Stainless steel, passivated.
- Screws, rivets (male plate), washers (male plate): Steel with cadmium plating and yellow chromate finish.

Plug

#### Socket



## **Ordering Information**

Fits																	
Shell	Standard	I			Α		в	(	2		D	1	F		G		K
Size	Density	Plug	Socket	in	mm	in	mm	in	mm	in	mm	in	mm	in	mm	in	mm
Е	9	N/A	N/A														
А	15	DA-22213	DA-22214	2.281	57.93	1.000	25.40	1.312	33.32	.750	19.05	.898	22.81	1.663	42.24	1.906	48.41
В	25	DB-22255	DB-22254	2.820	71.63	1.000	25.40	1.852	47.04	.750	19.05	1.168	29.67	2.203	55.96	2.446	62.13
С	37	DC-22070	DC-22071	3.468	88.09	1.000	25.40	2.500	63.50	.750	19.05	1.492	37.90	2.851	72.42	3.094	78.59
D	50	DD-21962	DD-21961	3.375	85.73	1.125	28.58	2.406	61.112	.874	21.88	1.437	36.50	2.749	69.82	3.000	76.20

# D-subminiature Accessories




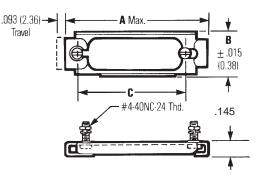
## Slide Lock Assemblies

- A slide lock assembly is a metal bracket offered with hardware necessary to mount into the standard connector mounting holes. It consists of the lock retainer plate, two screws, two washers, and two nuts. Two lock posts are required to fit into the mounting holes of the mating connector. These must be ordered separately.
- Compatible with all Cinch Backshells, Hoods, and Junction Shells except D\*H Series, SDH Series, and phenolic hood.
- Compatible with all Cinch metal shell D-subminiature connectors.

#### **Materials**

- Slide Lock Plate: Stainless steel, passivated.
- Slide lock hex nut, washer #4-40 screw: Steel with zinc plating and yellow chromate finish.
- · Lockpost, washer, lockwasher, and hex nut: Steel with zinc plating and yellow chromate finish.





Consists of Lock Retainer and two lock posts (order separately). NOTE: Not compatible with D\*H Series or SDH Series backshells.

#### **Ordering Information**

	Fits							
Shell	Standard	Lock		Α	E	3	C	)
Size	Density	Retainer	in	mm	in	mm	in	mm
E	9	DE-51224-1	1.442	36.63	.500	12.70	0.984	24.99
Α	15	DA-51220-1	1.770	44.96	.500	12.70	1.312	33.27
В	25	DB-51221-1	2.293	58.24	.500	12.70	1.852	47.04
С	37	DC-51222-1	2.958	75.13	.500	12.70	2.500	63.50
D	50	DD-51223-1	2.847	72.31	.609	15.47	2.406	62.48

Lock Post: #D53018. Two (2) required with each Slide Lock Assembly.

# D-subminiature Hardware Accessories



## Screwlocks

- Screwlocks are designed to retain the same size mated connectors together or to secure the connector to a rack/panel. Screwlocks may be used on plugs or sockets.
- Female screwlocks consist of one #4-40 screw with a #4-40 hole in the top, two flat washers to accommodate different panel thicknesses, one lockwasher, and one #4-40 nut. Military female screwlocks include three flat washers.
- Male screwlocks consist of one #4-40 slotted screw and a spring tension clip. Different sizes accommodate the various connector flange sizes and types of backshells or hoods (if applicable).
- Two screwlocks are required per connector.
- Military screwlocks meet all requirements of MIL-C-24308.


## **Materials**

Commercial Screwlock Assemblies:

- Male Screwlock Assembly: Clip and screw are steel with zinc plating and yellow chromate finish.
- Female Screwlock Assembly: Washers (2), lockwashers, hex nuts, and nuts are steel with zinc plating and yellow chromate finish.

M24308 Military Screwlock Assemblies:


- Male Screwlock Assembly: Clip and screw are steel with cadmium plating and yellow chromate finish.
- Female Screwlock Assembly: Washers (3), lockwashers, hex nuts, and nuts are steel with cadmium plating and yellow chromate finish.





Female Screwlock





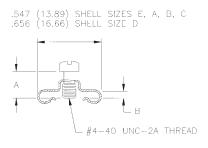
Male Screwlock

# **D**-subminiature **Accessories**



Screwlock assemblies will not fit D\*H or SDH Series backshells. ٠

### **Male Screwlocks**

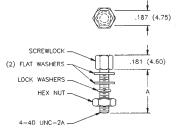


## **Ordering Information**

Shell Size					E	Α	В	С	D
Positions						15	25	37	50
	Α		В						
	in	mm	in	mm					
Commercial:									
D20419-0	0.250	56.35	0.033	0.84	P/S	P/S	S	S	
D20419-16	0.250	56.35	0.048	1.22	S*	S*	P/S*	P/S*	
D20419-21	0.281	63.34	0.059	1.50		P*	P*		
D20420-0	0.250	56.35	0.033	0.84					S
D20420-12	0.281	63.34	0.048	1.22					P/S'
D20420-15	0.281	63.34	0.059	1.50					P*
Militory MIL C	24200.								
Military MIL-C-2 M24308/25-9F	24308: Per MI	L spec			P/S	P/S	P/S	P/S	
M24308/25-10F		•							P/S

NOTE: P = Plug, S= Socket \* Indicates use with junction shell

### **Female Screwlocks**



## **Ordering Information**

Shell Size		E	Α	В	С	D
Positions		9	15	25	37	50
	Α					
	in mm					
Commercial:						
D20418-2	0.312 70.32	P/S	P/S	P/S	P/S	P/S
D20418-39	0.628 141.55	P/S	P/S	P/S	P/S	P/S
Military MIL-C-24308:						
Military MIL-C-24308: M24308/26-1F	Per MIL spec	P/S	P/S	P/S	P/S	P/S
M24308/26-2F	Per MIL spec	P/S	P/S	P/S	P/S	P/S

NOTE: P = Plug, S= Socket